

Wiener Institut für Internationale Wirtschaftsvergleiche The Vienna Institute for International Economic Studies

# Working Papers | 86 | June 2012

Neil Foster, Robert Stehrer and Gaaitzen de Vries

Offshoring and the Skill Structure of Labour Demand



# wiiw Working Papers published since 2009:

No. 86	N. Foster, R. Stehrer and G. de Vries:: Offshoring and the Skill Structure of Labour Demand. June 2012
No. 85	M. Holzner and F. Peci: Measuring the Effects of Trade Liberalization in Kosovo. June 2012
No. 84	S. M. Leitner and R. Stehrer: Labour Hoarding during the Crisis: Evidence for selected New Member States from the Financial Crisis Survey. June 2012
No. 83	E. Bekkers and J. Francois: Bilateral Exchange Rates and Jobs. June 2012
No. 82	E. Bekkers, J. Francois and M. Manchin: Import Prices, Income, and Inequality. June 2012
No. 81	R. Stehrer: Trade in Value Added and the Valued Added in Trade. June 2012
No. 80	R. Stehrer, N. Foster and G. de Vries: International spillovers in a world of technology clubs. June 2012
No. 79	R. Stöllinger: International spillovers in a world of technology clubs. May 2012
No. 78	S. Leitner and R. Stehrer: Access to Finance and Composition of Funding during the Crisis: A firm-level analysis for Latin American countries. February 2012
No. 77	E. Bekkers and R. Stehrer: Reallocation Gains in a Specific Factors Model with Firm Heterogeneity. December 2011
No. 76	M. Holzner and F. Peci: The Impact of Customs Procedures on Business Performance: Evidence from Kosovo. August 2011
No. 75	C. Hornok: Need for Speed: Is Faster Trade in the EU Trade-Creating? April 2011
No. 74	S. Leitner and R. Stehrer: Subgroup and Shapley Value Decompositions of Multidimensional Inequality – An Application to Southeast European Countries. March 2011
No. 73	S. M. Leitner and R. Stehrer: Do Exporters Share Part of their Rents with their Employees? Evidence from Austrian Manufacturing Firms. February 2011
No. 72	S. M. Leitner, J. Pöschl and R. Stehrer: Change begets change: Employment effects of technological and non- technological innovations – A comparison across countries. January 2011
No. 71	M. Holzner: Inequality, Growth and Public Spending in Central, East and Southeast Europe. October 2010
No. 70	N. Foster, J. Pöschl and R. Stehrer: The Impact of Preferential Trade Agreements on the Margins of International Trade. September 2010
No. 69	L. Podkaminer: Discrepancies between Purchasing Power Parities and Exchange Rates under the Law of One Price: A Puzzle (partly) Explained? September 2010
No. 68	K. Hauzenberger and R. Stehrer: An Empirical Characterization of Redistribution Shocks and Output Dynamics. August 2010
No. 67	R. Stöllinger, R. Stehrer and J. Pöschl: Austrian Exporters: A Firm-Level Analysis. July 2010
No. 66	M. Holzner: Tourism and Economic Development: the Beach Disease? June 2010
No. 65	A. Bhaduri: A Contribution to the Theory of Financial Fragility and Crisis. May 2010
No. 64	L. Podkaminer: Why Are Goods Cheaper in Rich Countries? Beyond the Balassa-Samuelson Effect. April 2010
No. 63	K. Laski, J. Osiatynski and J. Zieba: The Government Expenditure Multiplier and its Estimates for Poland in 2006-2009. March 2010
No. 62	A. Bhaduri: The Implications of Financial Asset and Housing Markets on Profit- and Wage-led Growth: Some Results in Comparative Statics. February 2010
No. 61	N. Foster and R. Stehrer: Preferential Trade Agreements and the Structure of International Trade. January 2010
No. 60	J. Francois and B. Hoekman: Services Trade and Policy. December 2009
No. 59	C. Lennon: Trade in Services: Cross-Border Trade vs. Commercial Presence. Evidence of Complementarity. November 2009
No. 58	N. Foster and J. Pöschl: The Importance of Labour Mobility for Spillovers across Industries. October 2009
No. 57	J. Crespo-Cuaresma, G. Doppelhofer and M. Feldkircher: The Determinants of Economic Growth in European Regions. September 2009
No. 56	W. Koller and R. Stehrer: Trade Integration, Outsourcing and Employment in Austria: A Decomposition Approach. July 2009
No. 55	U. Schneider and M. Wagner: Catching Growth Determinants with the Adaptive Lasso. June 2009
No. 54	J. Crespo-Cuaresma, N. Foster and R. Stehrer: The Determinants of Regional Economic Growth by Quantile. May 2009

Neil Foster is a research economist at the Vienna Institute for International Economic Studies (wiiw). Robert Stehrer is wiiw Deputy Director of Research. Gaaitzen de Vries is assistant professor at the University of Groningen (RUG). Neil Foster, Robert Stehrer and Gaaitzen de Vries

Offshoring and the Skill Structure of Labour Demand

# Contents

Abs	tract	i
1.	Introduction 1	
2.	Model 3	
3.	Trends in labour markets and offshoring4	
4.	Results       10         4.1. Narrow offshoring and the skill structure of labour demand       11         4.2. Narrow and broad offshoring and the skill structure of labour demand       14	
5.	Conclusions	
	erences	

# List of Tables and Figures

Table 1	Change between 1995 and 2009	10
Table 2	SUR results for the full sample of countries and industries	12
Table 3	SUR results on narrow offshoring measure by industry type	13
Table 4	Own elasticities of narrow offshoring measure	13
Table 5	SUR results for narrow and broad measure of offshoring	15
Table 6	SUR results for narrow and broad measure by industry type	16
Table 7	Elasticities for narrow and broad measure	17
Table A1	Industries and industry classification	21
Figure 1	Narrow offshoring by country, 1995 and change between 1995 and 2007	8
Figure 2	Broad offshoring by country, 1995 and change between 1995 and 2007	8
Figure 3	Domestic intermediate use in 1995 and change between 1995 and 2007 – Narrow measure	9
Figure 4	Domestic intermediate use in 1995 and change between 1995 and 2007 – Broad measure	9

#### Abstract

In this paper we examine the link between international outsourcing – or offshoring – and the skill structure of labour demand for a sample of 40 countries over the period 1995-2009. The paper uses data from the recently compiled World-Input-Output-Database (WIOD) to estimate a system of variable factor demand equations. These data allow us to exploit both a cross-country and cross-industry dimension and split employment into three skill categories. Our results indicate that while offshoring has impacted negatively upon all skill levels, the largest impacts have been observed for medium-skilled (and to a lesser extent high-skilled) workers. Such results are consistent with recent evidence indicating that medium-skilled workers have suffered to a greater extent than other skill types in recent years.

Keywords: offshoring, trade, wages, labour demand

JEL classification: F14, J31

## Neil Foster, Robert Stehrer and Gaaitzen de Vries

# Offshoring and the skill structure of labour demand

## 1. Introduction

One of the most pervasive features of the labour market in recent times has been the rising demand for skilled workers relative to unskilled workers in Europe and the United States (Autor and Dorn, 2009; Goos et al., 2011). Despite a concomitant increase in the supply of skilled workers, relative wages of skilled workers have risen in almost all industries. As a result, the wage share of skilled workers in manufacturing value added has increased in OECD countries. Timmer et al. (2011) for example measure the value added shares of production factors in global value chains and find that the value added share of high-skilled workers in global manufacturing by the U.S. and Europe has been increasing, while that of low- and medium-skilled workers has fallen. At the same time as these changes have been witnessed in the labour market, the ongoing globalisation process has seen the increasing frequency of international outsourcing – or offshoring – of production unit to foreign subcontractors. An important ongoing research question of direct policy relevance is the issue of whether increased offshoring is a cause of the rising demand for skilled workers in advanced countries.

The establishment of international production networks associated with offshoring generates trade in intermediates, as has been shown by Campa and Goldberg (1997), Hummels et al. (2001) and Yeats (2001). While this would be expected to affect the composition of international trade it may also change the pattern of trade, as firms look to source intermediates from low cost suppliers. In the international trade literature one of the main driving forces behind production offshoring is the existence of differences in factor prices across national borders (e.g. Feenstra and Hanson, 1996; Kohler, 2004). Offshoring differs importantly from import penetration in final goods in the sense that it explicitly takes into account the extent to which firms move production (and service) activities abroad. Labour demand is therefore likely to be affected not only in import-competing industries, but also in all industries that use foreign inputs and services. The impact of offshoring on the labour market may not be limited to changing labour demands between industries therefore, but may also affect the relative demand for labour within industries. In particular, unskilled labourintensive stages of production tend to be shifted to unskilled labour-abundant developing countries, while more technologically advanced stages remain in skilled labour-abundant developed countries. This has lead to the fear in developed countries especially that offshoring will tend to reduce the demand for relatively unskilled workers therefore, resulting in either falling wages of unskilled labour and/or increased unemployment of unskilled labour. From a theoretical perspective however, it is by no means clear that this will be the case in a general equilibrium setting, with the overall effect depending on a number of factors (e.g. Jones and Kierzkowski, 2001; Kohler, 2004). It remains an open and empirical question therefore as to whether outsourcing is a large enough activity to have an adverse effect on labour market outcomes.

There are a number of empirical studies examining the impact of production offshoring on the demand for skilled labour in developed countries, examples including Feenstra and Hanson (1996) for the US, Falk and Koebel (2002) for Germany, Strauss-Kahn (2003) for France and Hijzen et al. (2005) for the UK. The results tend to indicate that offshoring has had a negative impact on the demand for unskilled labour, with one or two exceptions. Feenstra and Hanson (1996) for example consider the case of the USA regressing the change in the non-production wage share on the change in the log capital-output ratio, the change in log output and the change in offshoring. They find that for the later period in their dataset (i.e. 1979-1990) that offshoring contributed around 31 percent of the increase in the nonproduction wage that occurred in the 1980s. Falk and Koebel (2002) use data for 26 German industries over the period 1978-1990. With their data they estimate a system of seven equations, one for each type of variable cost (different types of labour and materials). Their results provide little support for substitution effects between different types of labour and imported materials, with the increase in imported materials being driven by higher output growth rather than input substitution. Hijzen et al. (2005) also estimate a system of regressions for three different types of labour and materials using data on UK manufacturing industries over the period 1982-1986. Their results indicate a large negative effect of outsourcing on the demand for unskilled labour. Similar results to those of Hijzen et al. (2005) are presented by Strauss-Kahn (2003) for France.

Despite these results the consensus view of empirical economists is that trade was not the major reason for rising wage inequality in the 1980s and early 1990s. This view is based upon a number of factors. Firstly, the share of skilled workers increased within most industries, which contrasts with the predictions of the basic Heckscher-Ohlin theory. Secondly, the demand for skilled workers was closely related to various measures of technology such as R&D, but not with measures of trade (Autor et al., 1998). Thirdly, calibrated general equilibrium models found only a small quantitative role of trade (Borjas et al., 1997). Finally, recent research suggests that skill-biased technological change is still the main determinant of the demand for skilled workers (Michaels et al., 2010). Krugman (2008) however, argues that trade might have become much more important in driving the demand for skilled workers in recent years due to the fast growth in imports from low-skill abundant developing countries, notably China.

In this paper, we extend and update earlier empirical results on the relationship between offshoring and relative skill demand. In particular, we use data from the recently compiled WIOD database to examine the relationship between measures of offshoring and relative labour demand for 40 countries over the period 1995-2009. We develop and test an em-

pirical model linking the cost shares of variable inputs (i.e. materials and different types of labour). The equations for the different cost shares are estimated using Iterated Seemingly Unrelated Regression (ISUR), with the model being estimated separately for six different industry types. The current paper updates some of the earlier papers mentioned above to a more recent time period where relative wages and employment have been shown to behave differently to earlier periods (see Feenstra, 2010, p. 31). The dataset also allows us to consider a panel of data, with data compiled over the period 1995-2009, and allows us to consider a relatively large number of countries when compared with the above mentioned studies that often focus on a single country. Our results indicate that while offshoring has impacted negatively upon all skill-levels the largest impacts have been observed for medium-skilled (and to a lesser extent high-skilled) workers. Such results are consistent with recent evidence indicating that medium-skilled workers have suffered to a greater extent than other skill-types in recent years (see for example Autor et al., 2006).

The remainder of the paper is set out as follows: Section 2 presents a simple model to be empirically implemented and discusses the econometric approach; Section 3 describes the data used in the later analysis and presents some data on trends in labour markets and offshoring activities; Section 4 describes our main results; and Section 5 concludes.

#### 2. Model

In this section we sketch a simple model that will be empirically implemented below. The approach relies on the now standard approach to analysing the relative demand for labour, which involves the estimation of a translog cost function (see Berman et al., 1994). For each industry i = 1, ..., I in country c = 1, ..., C we consider a gross output production function:

$$Y_{ic} = f_{ic}(L_{ic}, M_{ic}, H_{ic}, K_{ic}, IID_{ic}, IIM_{ic}),$$

$$\tag{1}$$

where *Y* is gross output, *L* is low-skilled labor, *M* is medium-skilled labor, *H* is high-skilled labor, *K* is the capital stock and *IID* and *IIM* are domestic and imported intermediate inputs respectively. We assume the production function  $f_{ic}$  is increasing and concave in  $(L_{ic}, M_{ic}, H_{ic}, K_{ic}, IID_{ic}, IIM_{ic})$ .

The short-run cost function, obtained when the levels of capital and output are fixed but labour and intermediate inputs are flexible, is defined as:

 $C_{ic} (w_{Lic}, w_{Mic}, w_{Hic}, w_{IIDic}, w_{IIMic}, K_{ic}, Y_{ic}) \equiv min_{L,M,H,II} w_{Lic}L_{ic} + w_{Mic}M_{ic} + w_{Hic}H_{ic} + w_{IIDic}IID_{ic} + w_{IIMic}IIM_{ic},$  (2)subject to equation (1)

subject to equation (1).

We assume that the cost function, equation (2), can be approximated by a second order flexible functional form such as the translog. Cost minimization therefore implies:

$$\ln C_{i} = \alpha_{0} + \sum_{j=1}^{N} \alpha_{j} \ln w_{ij} + \sum_{k=1}^{K} \beta_{k} \ln x_{ik} + \frac{1}{2} \sum_{j=1}^{J} \sum_{s=1}^{J} \gamma_{js} \ln w_{ij} \ln w_{is} + \frac{1}{2} \sum_{k=1}^{K} \sum_{l=1}^{K} \delta_{kl} \ln x_{ik} \ln x_{il} + \sum_{j=1}^{J} \sum_{k=1}^{K} \theta_{jk} \ln w_{ij} \ln x_{ik},$$
(3)

where  $C_i$  is the variable cost for industry i = 1, ..., I,  $w_j$  denotes wages and the price of intermediate inputs that are optimally chosen, j = 1, ..., N. The variables  $x_k$  are shift parameters and denote fixed inputs or outputs (i.e. the quantities of the (quasi-) fixed input capital, gross output, and the two variables capturing domestic and imported intermediate inputs) k = 1, ..., K.

If we take first derivatives of the cost function with respect to wages, we obtain  $\frac{\delta \ln c}{\delta \ln w_j} = \left(\frac{\delta c}{\delta w_j}\right) \left(\frac{w_j}{c}\right)$ . Note that  $\left(\frac{\delta c}{\delta w_j}\right)$  equals the demand for input *j*. Therefore,  $\left(\frac{\delta c}{\delta w_j}\right) \left(\frac{w_j}{c}\right)$  equals the payments to factor *j* relative to total costs, which we denote by the cost shares  $s_j$  (Feenstra, 2004). Differentiating equation (3) with respect to  $\ln w_j$  therefore results in:

$$s_{ij} = \alpha_j + \sum_{s=1}^{J} \gamma_{js} \ln w_{ij} + \sum_{k=1}^{K} \theta_{jk} \ln x_{ik}, \qquad j = 1, ..., s ..., J.$$
(4)

Taking differences between two periods, the estimating equations become:

$$\Delta s_{ij} = \sum_{s=1}^{J} \gamma_{js} \Delta \ln w_{ij} + \theta_{K} \Delta \ln K_{i} + \theta_{Y} \Delta \ln Y_{i} + \theta_{IID} \Delta \ln IID_{i} + \theta_{IIM} \Delta \ln IIM_{i} + \varepsilon_{i}, \quad j = 1, ..., N$$
(5)

where  $\Delta \ln IIM_i$  will be our measures of offshoring (or international outsourcing) and  $\Delta \ln IID_i$  is our measure of domestic intermediate (or domestic outsourcing) use.

In addition to reporting the results from estimating the variable cost function, the elasticities of factor demand will also be reported. The elasticity of factor demand for factor j with respect to a change in factor prices will be given by:

$$\epsilon_{js} = \frac{\gamma_{js}}{s_j} + s_s - \phi_{js} \tag{6}$$

where  $\phi_{js} = 1$  if j = s. Similarly, the elasticity of factor demand with respect to a change in the capital stock, output, and domestic and imported intermediates will be given by:

$$\epsilon_{jk} = \frac{\theta_{jk}}{s_j} \tag{7}$$

#### 3. Trends in labour markets and offshoring

The basic data source for our analysis is the recently completed World-Input-Output-Database (WIOD), which reports data on socio-economic accounts, international inputoutput tables and bilateral trade data across 35 industries and 40 countries over the period 1995-2009. These data result from an effort to bring together information from national

accounts statistics, supply and use tables, data on trade in goods and services and corresponding data on factors of production (capital and labour by educational attainment categories). The starting point for the WIOD data are national supply and use tables (SUTs) which have been collected, harmonized and standardized for 40 countries (the 27 EU countries, Australia, Brazil, Canada, China, India, Indonesia, Japan, Korea, Mexico, Russia, Taiwan, Turkey and the US) over the period 1995-2009. These tables contain information on the supply and use of 59 products in 35 industries together with information on final use (consumption, investment) by product, value added and gross output by industry and have been benchmarked to time series of national accounts data on value added and gross output to allow for consistency over time and across countries. This approach allows to provide information on supply and use of product by industry for each country. Using detailed trade data the use tables are then split up into domestic and imported sourcing components, with the latter further split by country of origin. Data on goods trade were collected from the UN COMTRADE database at the HS 6-digit level. These detailed bilateral trade data allow one to differentiate imports by use categories (intermediates, consumption and investment goods) by applying a modified categorisation based on broad end-use categories at the product classification. Bilateral trade in services data were collected from various sources. Services trade data are only available from Balance of Payments (BoP) statistics providing information at a detailed level only in BoP categories. Using a correspondence these data were merged to the product level data provided in the supply and use tables. The differentiation into use categories of services imports was based on information from existing import use or import input-output tables. Combining this information from the bilateral trade data by product and use categories with the supply and use tables resulted in a set of 40 international use tables for each year. This set of international supply and use tables was then transformed into an international input-output table using standard procedures (model D in the Eurostat manual (Eurostat, 2008). A rest-of-world was also estimated using available statistics from the UN and included in this table to account for world trade and production. This results in a world input-output database for 41 countries (including the rest-of-world) and 35 industries. Additional data allow for the splitting up of value added into capital and labour income and the latter into low, medium and high educated workers. These data are available both in factor income and physical input terms (for a detailed presentation of the database see Timmer, 2012).

In our analysis we use data on all 40 WIOD countries, but make one or two departures from the full WIOD. While the offshoring measures defined below are calculated using intermediate inputs from all 35 we include only 29 industries in the regression analysis below.<sup>1</sup> The industries that are dropped are the services industries L to P (see Table A1 in the Appendix). These industries are largely non-market services where offshoring is less likely to be a significant activity. We further drop industry 23 (i.e. Coke, Refined Petroleum and Nuclear Fuel) from our analysis. For a number of countries this industry shows very low

<sup>&</sup>lt;sup>1</sup> The 35 industries are listed in Table A1 of the Appendix.

levels of value-added, which often leads to very large values for the offshoring measures. To avoid these outliers affecting our results we drop these industries from the analysis.<sup>2</sup>

When measuring offshoring the majority of existing studies focus on some measure of trade in intermediates, though as Hijzen and Swaim (2007) note this ignores the offshoring of assembly activities. In our analysis we use data from input-output tables, which allow one to measure the intermediate input purchases by each industry from each industry. In terms of the measures of offshoring Feenstra and Hanson (1999) distinguish between narrow and broad offshoring, where the former considers imported intermediates in a given industry from the same industry only, while the latter considers imported intermediates from all industries. Feenstra and Hanson (1999) prefer the narrow definition as it is thought to be closer to the essence of fragmentation, which necessarily takes place within the industry.<sup>3</sup> In our analysis we will consider both measures of offshoring. Following Hijzen and Swaim (2007) a measure of narrow offshoring (or intra-industry offshoring) for industry *i*, *IIM*<sup>N</sup>, can be calculated as:

$$IIM_{i}^{N} = \frac{O_{j=i}}{V_{i}}$$
(8)

where *O* refers to imported intermediate purchases from industry j = i by industry *i*, and *V* refers to value-added. Similarly, we can define broad offshoring (or inter-industry offshoring) for industry *i*,  $IIM_i^B$ , as:

$$IIM_i^B = \frac{\sum_{j=1}^J O_{j\neq i}}{V_i}$$
(9)

Measures of domestic intermediate use are constructed in an analogous manner for both domestic intermediate use from the same industry (a narrow measure) and from all industries (a broad measure). These variables are termed  $IID^N$  and  $IID^B$  in the analysis below respectively.

Figure 1 plots the average level of narrow offshoring across industries for each country for the 1995 and the change between 1995 and 2009. The figure indicates that imported intermediates are a significant feature of production in our sample of countries, but that there exists a great deal of heterogeneity in the extent of intra-industry offshoring across countries, being relatively low in Brazil, India, Australia, Japan, Turkey and the USA in 1995 and relatively high in Belgium, Czech Republic, Estonia, Luxembourg, Ireland, Malta and Slovenia in that year. The figure also reveals that narrow offshoring has shown a tendency to increase across countries over the period, increasing in 31 of the 40 countries considered. The increase in offshoring has been particularly large in a number of CEECs, most notably the

<sup>&</sup>lt;sup>2</sup> As it turns out including this industry (and the excluded service industries) doesn't affect our results qualitatively. These results are available upon request.

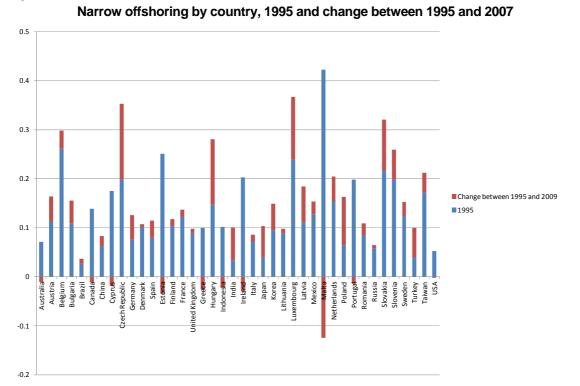
<sup>&</sup>lt;sup>3</sup> Hijzen et al. (2005) note that this distinction is not without problems, most notably due to the way industries are defined in the data. They consider the example of two industries in which outsourcing is important, namely 'motor vehicles and parts' and 'textiles', noting that while 'motor vehicles and parts' is a single industry in the UK IO table, 'textiles' consists of up to ten industries.

Czech Republic, Hungary and Slovenia, as well as India, Japan and Turkey. The figures for broad offshoring reported in Figure 2 also reveal large differences in the extent of broad offshoring across countries. The overall tendency for broad offshoring to increase is even stronger than that for the narrow measure however, increasing in 37 of the 40 countries. For completeness, Figures 3 and 4 report similar statistics for the narrow and broad measures of domestic intermediate use. In general, we observe less heterogeneity in the extent of domestic outsourcing across countries, though smaller countries (e.g. Denmark, Luxembourg, Netherlands and Sweden) tend to have lower shares of domestic outsourcing as may be expected. There also appear to be fewer large changes in the extent of domestic outsourcing over time (with the exceptions of China and Korea when considering the narrow measure).

Data on the labour market is split into three different skill categories (i.e. low-skill, mediumskill and high-skill) by ISCED categories in a manner similar to Gregory et al. (2001) and Hijzen et al. (2005). As dependent variables in the econometric analysis below we will consider the shares of each labour type in total variable costs, where it is assumed that the variable inputs are labour and intermediate inputs. Table 1 reports the shares of low, medium and high skilled labour in total variable costs for 1995 and the change between 1995 and 2009. While there are large differences in the shares of these three types of labour across countries, the most notable thing from these figures is the tendency for the cost shares of low and medium skilled labour to decline and that of high skilled labour to increase. In all but three of the countries we observe a decline in the cost share of low skilled labour, while in half of countries the share of medium skilled labour also decreases. In the case of high skilled labour however, we observe an increase in the cost share in all but three of the countries.

For our analysis we further require data on average wages by skill-level, which are calculated directly from the WIOD dataset. We also require a measure of gross output and the capital stock, which are also available directly from the WIOD. It is common in the literature to split the capital stock into an ICT and a non-ICT component, with the ICT component capturing the effects of skill-biased technological change. Unfortunately, the WIOD doesn't include information on the split between ICT and non-ICT capital for emerging economies and so it is not possible to do this while including all WIOD countries in the analysis. To control for skill-biased technological change however we include a set of country-sector time trends (i.e. for each sector within each country we include a separate time trend).







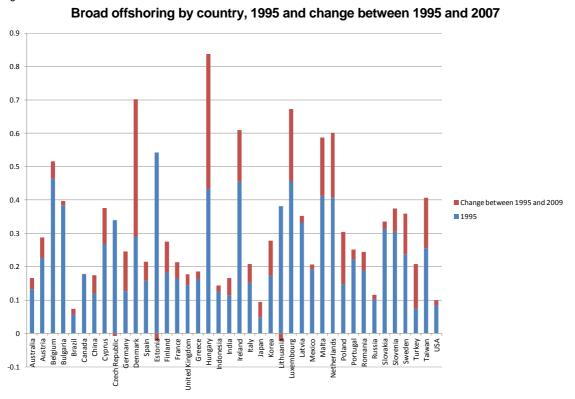
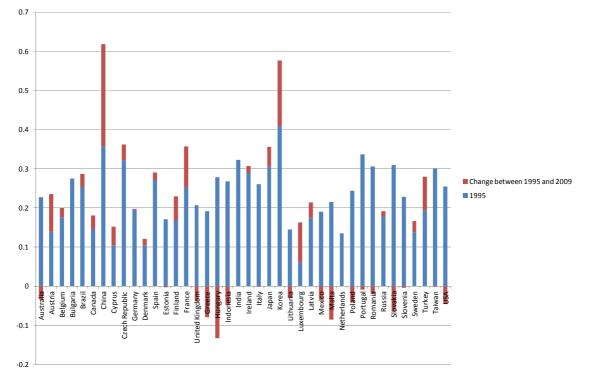


Figure 3 Domestic intermediate use in 1995 and change between 1995 and 2007 – Narrow measure



#### Figure 4

Domestic intermediate use in 1995 and change between 1995 and 2007 - Broad measure

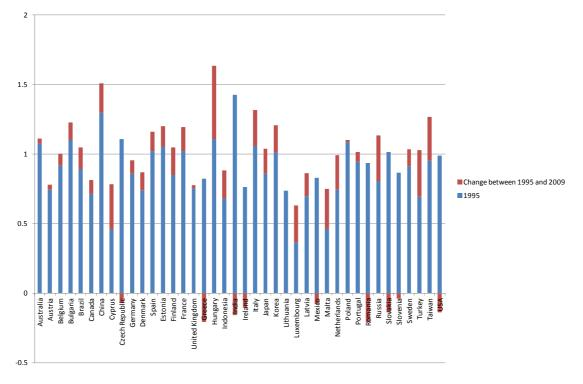


Table 1

#### Change between 1995 and 2009

CountryLow-SkilledMedium-SkilledHigh-Skilled1995Change1995Change1995C	hange
Australia 0.141 -0.021 0.116 0.009 0.038	0.018
Austria 0.064 -0.030 0.266 -0.052 0.046	0.022
Belgium 0.121 -0.065 0.130 0.022 0.043	0.012
Bulgaria 0.201 -0.074 0.049 0.002 0.036	0.011
Brazil 0.135 -0.041 0.105 0.038 0.083	0.024
Canada 0.020 -0.011 0.284 -0.030 0.051	0.027
China 0.113 -0.043 0.099 -0.026 0.011	0.012
	0.042
Czech Republic 0.013 -0.002 0.151 0.032 0.029	0.021
•	.0123
Denmark 0.079 0.003 0.120 -0.039 0.063	0.028
	.0285
	0.016
Finland 0.101 -0.050 0.137 -0.006 0.097	0.018
France 0.110 -0.047 0.144 -0.012 0.082	0.028
United Kingdom 0.116 -0.043 0.153 0.015 0.091	0.048
Greece 0.177 -0.038 0.112 0.055 0.066	0.026
Hungary 0.040 -0.018 0.188 -0.030 0.064	0.019
Indonesia 0.193 -0.048 0.088 0.016 0.040	0.015
India 0.114 -0.013 0.138 -0.009 0.076	0.018
Ireland 0.113 -0.049 0.123 -0.013 0.057	0.057
Italy 0.183 -0.071 0.107 0.034 0.029	0.014
Japan 0.059 -0.032 0.219 -0.023 0.080	0.010
Korea 0.079 -0.054 0.164 -0.049 0.108	0.035
Lithuania 0.019 0.005 0.159 0.032 0.112	0.016
Luxembourg 0.176 -0.114 0.114 0.007 0.062	0.030
Latvia 0.037 -0.009 0.158 -0.003 0.086	0.012
Mexico 0.066 -0.021 0.136 0.017 0.065	0.010
Malta 0.227 -0.048 0.058 0.010 0.039	0.014
Netherlands 0.116 -0.031 0.160 -0.028 0.049	0.041
Poland 0.025 -0.011 0.217 -0.054 0.049	0.023
Portugal 0.209 -0.037 0.054 0.011 0.037	0.017
Romania 0.209 -0.038 0.051 0.009 0.036	0.012
Russia 0.023 -0.010 0.268 -0.043 0.061	0.010
Slovakia 0.013 -0.007 0.143 0.016 0.029	0.015
Slovenia 0.052 -0.020 0.226 -0.043 0.070	0.025
Sweden 0.087 -0.030 0.191 -0.023 0.047	0.030
Turkey 0.150 -0.051 0.054 0.005 0.037	0.006
Taiwan 0.136 -0.060 0.113 -0.009 0.091	0.028
USA 0.033 -0.006 0.216 -0.004 0.103	0.127

### 4. Results

To investigate the relationship between international outsourcing and the skill structure of labour demand we adopt a fairly standard approach by analysing the relative demand for skilled labour based on the estimation of a translog cost function (introduced by Berman et al., 1994) as described above. The cost functions are estimated as a system of demand equations for all variable factors (i.e. high, medium and low skilled labour and materials) as

in Hijzen et al. (2005). The complete system of equations is estimated using seemingly unrelated regression (SUR) methods. Given that the sum of shares adds up to one we are forced to drop one of the regressions. In our analysis, we choose to drop the equation for the share of materials in total variable costs.

One issue in estimating equation (5) on the full sample of countries and industries is that the approach assumes that that the same cost function applies across industries. While it is common in empirical applications to pool data across industries, thereby assuming that the same cost function applies across industries (see for example Feenstra and Hanson, 1999; Michaels et al., 2011) it is somewhat restrictive. To relax this assumption we report in addition to results for the full sample results for a number of different industry types, and in particular low-, medium- and high-tech manufacturing and low-, medium- and high-tech services industries. The allocation of industries into these categories is provided in Table A1 of the Appendix.

The discussion of the results is split into two sections. In the first subsection we report results when just including the narrow measure of offshoring. We then proceed in the second subsection to include both the narrow and broad measure of offshoring.

#### 4.1. Narrow offshoring and the skill structure of labour demand

We begin our discussion of the results by including the narrow measure of offshoring only, which Feenstra and Hanson (1999) argue is closer to the essence of fragmentation. Table 2 reports results from estimating equation (5) for each of the labour cost shares using ISUR techniques on the full sample of countries and industries, while Table 3 reports the coefficients on the narrow offshoring measures for the six different industry types.<sup>4</sup> All regressions include a set of country-sector time trends, the coefficients of which are not reported. The results in Table 2 indicate that the cost shares of all three types of labour are decreasing in output and the capital stock. The coefficients on the wage variables are mixed. The own-wage coefficients are found to be negative and significant for low- and high-educated labour, but positive and significant for medium-educated labour. The medium-educated wage impacts negatively upon the cost shares of low- and high-educated labour, while the low- and high-educated wage impacts negatively upon the mediumeducated cost share. The high-educated (low-educated) wage impacts positively upon the low-educated (high-educated) cost shares however. The price of intermediates has a positive impact on the cost shares of low- and medium-educated labour suggesting that materials are substitutes for these types of labour, but has an insignificant impact on higheducated labour. Turning to the outsourcing and offshoring measures we observe a negative coefficient on domestic outsourcing for all three types of labour, as we do for the

<sup>&</sup>lt;sup>4</sup> OLS results for the all four variable input cost shares are reported in Table A2 of the Appendix.

measure of international offshoring. Interestingly, the coefficients are largest in absolute value for medium-skilled labour in both cases, with the coefficients being nearly twice as large as those for low-skilled labour. Such results – if confirmed in the later analysis - would tend to suggest that it is the medium-skilled that have been squeezed by both domestic outsourcing and international offshoring in the recent past.

Results for the different industry types (Table 3) largely confirm the findings on international offshoring, particularly in manufacturing industries. When considering the manufacturing sectors we observe coefficients on the narrow offshoring measure that are negative (and usually significant) for all cost shares across the different industry types. For all manufacturing industries the coefficients are also found to be larger in absolute value for the medium skilled cost share. These coefficients are particularly large for high-tech manufacturing industries (for example electronics, transport equipment), which tend to have high shares of offshoring and trade in parts and components. When considering the services sector we find insignificant coefficients on the narrow offshoring variable for low- and high-educated labour in low- and high-tech sectors. Coefficients for medium-educated workers are always negative however and in all cases are larger in absolute value than the corresponding coefficients for low- and high-educated labour.

Table 2 SUR re	sults for the full sample	e of countries and indu	stries
VARIABLES	(1) $\Delta s_{LS}$	(2) $\Delta s_{MS}$	(3) Δs <sub>Hs</sub>
$\Delta w_{LS}$	-0.00747***	-0.0114***	0.0609***
	(0.00109)	(0.00127)	(0.00106)
$\Delta w_{MS}$	-0.00956***	0.0550***	-0.0377***
	(0.00142)	(0.00165)	(0.00137)
$\Delta w_{HS}$	0.0421***	-0.00473***	-0.00788***
	(0.000851)	(0.000989)	(0.000824)
$\Delta w_{II}$	0.00309***	0.00319***	-0.000587
	(0.000854)	(0.000993)	(0.000827)
ΔΚ	-0.00253***	-0.00105***	-0.000850***
	(0.000290)	(0.000337)	(0.000281)
ΔGO	-0.0259***	-0.0452***	-0.0189***
	(0.000990)	(0.00115)	(0.000958)
$\Delta IIM^N$	-0.00249***	-0.00467***	-0.00185***
	(0.000247)	(0.000287)	(0.000239)
$\Delta IID^{N}$	-0.00146***	-0.00297***	-0.00116***
	(0.000179)	(0.000208)	(0.000173)
Observations	15,270	15,270	15,270
R-squared	0.338	0.339	0.319
Standard errors in parentheses *** p<0.01, ** p<0.05, * p<0.1			

Table 2

#### Table 3

#### SUR results on narrow offshoring measure by industry type

	(1)	(2)	(3)
VARIABLES	$\Delta s_{LS}$	$\Delta s_{MS}$	$\Delta s_{HS}$
Manufacturing – Low	-0.00251***	-0.00351***	-0.00140***
	(0.000579)	(0.000589)	(0.000335)
Manufacturing - Medium	-0.00378***	-0.00522***	-0.00406***
	(0.00108)	(0.00119)	(0.00100)
Manufacturing - High	-0.00898***	-0.0166***	-0.00719***
	(0.000922)	(0.00105)	(0.000676)
Services - Low	-0.000795	-0.00415***	0.000126
	(0.000748)	(0.000888)	(0.000647)
Services – Medium	-0.00262***	-0.00406***	-0.00143***
	(0.000391)	(0.000452)	(0.000362)
Services - High	0.000473	-0.00252**	-0.000478
	(0.000643)	(0.00101)	(0.00119)
Standard errors in parentheses			
*** p<0.01, ** p<0.05, * p<0.1			

#### Table 4

#### Own elasticities of narrow offshoring measure

VARIABLES	(1) Δs <sub>ls</sub>	(2) $\Delta s_{MS}$	(3) $\Delta s_{HS}$
All Industries	-0.02993	-0.03247	-0.02568
Manufacturing – Low	-0.02352	-0.02782	-0.02963
Manufacturing - Medium	-0.04447	-0.04012	-0.07225
Manufacturing - High	-0.13795	-0.16174	-0.15653
Services - Low	-0.00701	-0.02122	0.001874
Services – Medium	-0.03288	-0.02594	-0.01917
Services - High	0.009878	-0.01646	-0.00289

Table 4 reports the estimated elasticities of the cost shares with respect to narrow offshoring. Despite the larger coefficients on the narrow offshoring measure for medium-educated labour there are some differences when considering the elasticities due to the larger shares of medium-educated labour in total variable costs. Despite this, when considering all industries we find that the elasticity of the cost shares to a change in narrow offshoring are largest (in absolute value) for medium-educated labour, followed by low- and higheducated labour. This is also true for the services industries (with the exception of mediumtech industries, where the elasticity is largest for the low-educated). For manufacturing industries however we find that the elasticities are largest for high-educated labour in lowand medium-tech industries, and largest for medium-educated labour in high-tech industries. In general, elasticities are much larger in high-tech (and to a lesser extent mediumtech) manufacturing than in other industries, with a one percent increase in narrow offshoring in high-tech manufacturing lowering labour cost shares by between 0.14 percent (for low-educated) and 0.16 percent (for medium-educated). That the elasticities in high-tech manufacturing are found to be relatively large may reflect the fact that it is in these industries in which the majority of parts and components trade takes place. By considering different industry types the current paper allows for heterogeneous effects of offshoring on different industries. Interestingly, by doing this we observe that the elasticities of offshoring on skill demand differ across industries, and in some cases high-educated workers are also strongly affected by offshoring. This is something that is hidden when considering all industries together and suggests that is important to allow for an industry dimension to overcome some kind of aggregation problem.

#### 4.2. Narrow and broad offshoring and the skill structure of labour demand

In this subsection we add the measure of broad offshoring to the previous regression specification, including both the measure of broad domestic outsourcing and broad international offshoring alongside the two narrow measures. ISUR results for the full sample and for the different industry types are reported in Tables 5 and 6. Results on the additional explanatory variables in Table 5 are largely consistent with those in Table 2. Turning to the offshoring measures, the first thing that we note is that while the pattern of coefficients on the narrow measure of offshoring is similar to that in Table 2, the size of the coefficients is somewhat smaller. This is also the case for the narrow domestic outsourcing variable, though the coefficients are significant for all three labour types and still largest (in absolute value) for medium skilled workers. When considering the broad measure of offshoring we find coefficients that are consistently negative and significant. As with the case of the narrow measure however the coefficients tend to be larger in absolute value in the case of the medium-educated cost share, with the coefficients again being roughly twice as large as those for the low- and high-educated cost shares. Results for the broad domestic outsourcing variable also show a similar pattern.

These results for the broad measure of offshoring are broadly confirmed when we consider industry types separately (Table 6). Coefficients are negative and significant for all types of labour, and in all cases the coefficients are larger in absolute value for medium-educated workers Results for the narrow offshoring measure in Table 6 tend to give coefficients that are somewhat smaller than those in Table 3, but are otherwise similar with offshoring having a stronger effect on the cost shares of medium-educated workers in all industry types.

Table 7 reports the elasticities and here we find a mixed set of results. When considering the narrow measure we obtain a pattern that is fairly similar to that reported in Table 4, though the size of the elasticities is somewhat lower due to the lower coefficients. When considering all industries the elasticities for low- and medium-educated labour are very similar, with the elasticities found to be largest (in absolute value) for medium-educated

workers in low-tech manufacturing and in low- and high-tech services. In the remaining industry types the elasticities are found to be largest for low-educated workers in medium-tech manufacturing and services, and for high-educated in high-tech manufacturing. Elasticities for the broad measure are found to be largest for medium-educated labour when considering all industries and when considering low- and medium-tech manufacturing and low-tech services. Elasticities are largest for low-educated labour in the case of medium-and high-tech services and once again for high-educated workers in the case of high-tech manufacturing.

Table 5			
SL	IR results for narrow and I	broad measure of offsh	oring
	(1)	(2)	(3)
VARIABLES	$\Delta s_{LS}$	$\Delta s_{MS}$	$\Delta s_{HS}$
$\Delta w_{LS}$	-0.00870***	-0.0140***	0.0597***
	(0.00106)	(0.00116)	(0.00103)
$\Delta w s_{MS}$	-0.00954***	0.0550***	-0.0375***
	(0.00138)	(0.00151)	(0.00134)
$\Delta w_{HS}$	0.0408***	-0.00736***	-0.00917***
	(0.000831)	(0.000908)	(0.000805)
$\Delta w_{II}$	0.00335***	0.00372***	-0.000364
	(0.000832)	(0.000909)	(0.000806)
ΔK	-0.00614***	-0.00843***	-0.00427***
	(0.000309)	(0.000337)	(0.000299)
AGO	-0.0205***	-0.0342***	-0.0139***
	(0.000983)	(0.00107)	(0.000952)
$\Delta IIM^N$	-0.00134***	-0.00231***	-0.000842***
	(0.000247)	(0.000270)	(0.000239)
AIID <sup>N</sup>	-0.00121***	-0.00246***	-0.000886***
	(0.000176)	(0.000192)	(0.000170)
$\Delta IIM^B$	-0.00529***	-0.0110***	-0.00393***
	(0.000582)	(0.000636)	(0.000564)
$\Delta IID^B$	-0.0141***	-0.0286***	-0.0144***
	(0.000738)	(0.000806)	(0.000715)
Observations	15,270	15,270	15,270
R-squared	0.372	0.446	0.353
Standard errors in parenthes	ses		
*** p<0.01, ** p<0.05, * p<0.	1		

Table 6

# SUR results for narrow and broad measure by industry type

	(1)	(2)	(3)
VARIABLES	$\Delta s_{LS}$	$\Delta s_{MS}$	$\Delta s_{HS}$
NARROW OFFSHORING			
Manufacturing – Low	-0.00163***	-0.00290***	-0.000355
	(0.000449)	(0.000457)	(0.000326)
Manufacturing - Medium	-0.00147***	-0.00185***	-0.000887**
	(0.000367)	(0.000394)	(0.000345)
Manufacturing - High	-0.000647	-0.00279***	-0.00136**
	(0.000463)	(0.000601)	(0.000643)
Services - Low	-0.00163***	-0.00290***	-0.000355
	(0.000449)	(0.000457)	(0.000326)
Services – Medium	-0.00147***	-0.00185***	-0.000887**
	(0.000367)	(0.000394)	(0.000345)
Services - High	-0.000647	-0.00279***	-0.00136**
	(0.000463)	(0.000601)	(0.000643)
BROAD OFFSHORING			
Manufacturing – Low	-0.00284**	-0.00844***	-0.00195**
	(0.00118)	(0.00120)	(0.000853)
Manufacturing - Medium	-0.00694***	-0.0118***	-0.00386***
	(0.000867)	(0.000930)	(0.000813)
Manufacturing - High	-0.00408***	-0.0119***	-0.00630***
	(0.000949)	(0.00123)	(0.00132)
Services - Low	-0.00284**	-0.00844***	-0.00195**
	(0.00118)	(0.00120)	(0.000853)
Services – Medium	-0.00694***	-0.0118***	-0.00386***
	(0.000867)	(0.000930)	(0.000813)
Services - High	-0.00408***	-0.0119***	-0.00630***
	(0.000949)	(0.00123)	(0.00132)
Standard errors in parentheses			
*** p<0.01, ** p<0.05, * p<0.1			

#### Table 7

#### Elasticities for narrow and broad measure

	(1)	(2)	(3)
VARIABLES	$\Delta s_{LS}$	$\Delta s_{MS}$	$\Delta s_{HS}$
NARROW OFFSHORING			
All Industries	-0.016107	-0.01606	-0.011688
Manufacturing – Low	-0.015277	-0.022985	-0.007513
Manufacturing - Medium	-0.017293	-0.01422	-0.015786
Manufacturing - High	-0.009939	-0.027184	-0.029607
Services - Low	-0.014364	-0.014827	-0.005279
Services – Medium	-0.018448	-0.011818	-0.011893
Services - High	-0.013512	-0.018222	-0.008229
BROAD OFFSHORING			
All Industries	-0.063587	-0.076476	-0.054555
Manufacturing – Low	-0.026618	-0.066895	-0.041267
Manufacturing - Medium	-0.081643	-0.0907	-0.068695
Manufacturing - High	-0.062678	-0.115945	-0.13715
Services - Low	-0.025027	-0.043151	-0.029
Services – Medium	-0.087096	-0.075379	-0.051756
Services - High	-0.085208	-0.07772	-0.038117

#### 5. Conclusions

In this paper we examine the impact of offshoring on the cost shares of low-, medium- and high-skilled workers in 40 countries. Estimating a system of cost share equations by ISUR and allowing for differences in the cost share equations across industry types we examine the impact of both narrow and broad measures of offshoring, and further split our offshoring measures in to a manufacturing and services component. Our results indicate that both narrow and broad offshoring have tended to reduce the cost shares of all types of employment in total variable costs. When we consider the regression coefficients a clear pattern tends to emerge, with medium-educated workers being hit hardest by both types of offshoring. Concentrating on the elasticities however and distinguishing between different industry types leads to more nuanced results however. While it remains true that offshoring (both narrow and broad) impacts upon the medium-educated to a greater extent than other labour types in the majority of industry types, there are a number of exceptions to this general rule. In particular, high- and medium-educated labour tends to be hit hardest in hightech manufacturing industries, while low-educated labour is found to be squeezed to a greater extent by offshoring in many of the services industries. Overall, the results would seem to suggest that in recent years offshoring has impacted upon all types of labour, with medium-educated labour being squeezed to a greater extent than low- and high-educated labour by offshoring.

The issue of the impact of offshoring on labour markets remains highly relevant as more and more countries integrate into international production networks. The current paper differs from much of the existing literature by considering a fairly heterogeneous sample of developed and developing offshoring countries. Future work in this area may take advantage of this heterogeneity by examining differences in the response of labour to offshoring in different subsets of countries. It may also be interesting to examine whether similar effects of offshoring are being observed in the sourcing countries. A further avenue for research in this area would be to split the offshoring measures by sourcing countries to examine whether the labour market effects of offshoring differ by sourcing country.

#### References

Autor, D. and D. Dorn (2009), 'This job is "getting old": Measuring changes in job opportunities using occupational age structure', *American Economic Review*, Vol. 99, pp. 45-51.

Autor, D.H., L.F. Katz and M.S. Kearney (2006), 'The polarization of the U.S. labor market', *American Economic Review*, Vol. 96, No. 2, pp. 189-194.

Autor, D.H., L.F. Katz and A.B. Krueger (1998), 'Computing inequality: Have computers changed the labor market?', *Quarterly Journal of Economics*, Vol. 113, pp. 1169-1213.

Berman, E., J. Bound and Z. Griliches (1994), 'Changes in the demand for skilled labor within U.S. manufacturing: Evidence from the annual survey of manufacturers', *Quarterly Journal of Economics*, Vol. 109, pp. 367-397.

Borjas, G.J., R.B. Freeman and L.F. Katz (1997), 'How much do immigration and trade affect labor market outcomes?', *Brookings Papers on Economic Activity*, No. 1, pp. 1-90.

Campa, J. and L.S. Goldberg (1997), 'The evolving external orientation of manufacturing: A profile of four countries', *Economic Policy Review*, Federal Reserve Bank of New York, pp. 53-81.

Eurostat (2008), Eurostat Manual of Supply, Use and Input-Output Tables, European Commission, Brussels.

Falk, M. and B.M. Koebel (2002), 'Outsourcing, imports and labour demand', *Scandinavian Journal of Econom*ics, Vol. 104, No. 4, pp. 567-586.

Feenstra, R.C. (2010), Offshoring in the Global Economy: Microeconomic Structure and Marcoeconomic Implications, The MIT Press, Cambridge, MA.

Feenstra, R.C. and G.H. Hanson (1996), 'Foreign investment outsourcing and relative wages', in R.C. Feenstra, G.M. Grossman and D.A. Irwin (eds), *The Political Economy of Trade Policy: Papers in Honor of Jagdish Bhagwati*, The MIT Press, Cambridge, MA, pp. 89-127.

Feenstra, R.C. and G.H. Hanson (1999), 'The impact of outsourcing and high-technology capital on wages: Estimates for the United States, 1979-1990', *Quarterly Journal of Economics*, Vol. 114, pp. 907-941.

Goos, M., A. Manning and A. Salomons (2011), 'Explaining job polarization: The role of technology, offshoring and institutions', University of Leuven, Department of Economics, mimeo.

Gregory, M., B. Zissimos and C. Greenhalgh (2001), 'Jobs for the skilled: How technology, trade, and domestic demand changed the structure of UK employment, 1979-1990', *Oxford Economic Papers*, Vol. 53, pp. 20-41.

Hijzen. A., H. Görg and R.C. Hine (2005), 'International outsourcing and the skill structure of labour demand in the United Kingdom', *Economic Journal*, Vol. 115, pp. 860-878.

Hijzen, A. and P. Swaim (2007), 'Does offshoring reduce industry employment?', *GEP Research Paper* No. 2007/24, University of Nottingham, The Leverhulme Centre for Research on Globalisation and Economic Policy.

Hummels, D., J. Ishii and K.-M. Yi (2001), 'The nature and growth of vertical specialization in world trade', *Journal of International Economics*, Vol. 51, pp. 75-96.

Jones, R. and H. Kierzkowski (2001), 'Globalization and the consequences of international fragmentation', in R. Dornbusch (ed.), *Money, Capital Mobility and Trade: Essays in Honor of Robert A. Mundell*, The MIT Press, Cambridge, MA.

Kohler, W. (2004), 'International outsourcing and factor prices with multistage production', *Economic Journal*, Vol. 114, pp. 166-185.

Krugman, P.R. (2008), 'Trade and wages, reconsidered', *Brookings Panel on Economic Activity*, Spring, pp. 103-137.

Michaels, G., A. Natraj and J. van Reenen (2010), 'Has ICT polarized skill demand? Evidence from eleven countries over 25 years', London School of Economics, mimeo.

Strauss-Kahn, V. (2003), 'The role of globalization in the within-industry shift away from unskilled workers in France', *NBER Working Paper* No. 9716, National Bureau of Economic Research.

Timmer, M.P., R. Inklaar, M. O'Mahony and B. van Ark (2011), 'Productivity and economic growth in Europe: A comparative industry perspective', *International Productivity Monitor* 21, Centre for the Study of Living Standards, pp. 3-23.

Timmer, M.P. (ed.) (2012), 'The World Input-Output Database (WIOD): Contents, sources and methods', *WIOD Working Paper* No. 10 (available at <u>www.wiod.org</u>).

# Appendix

Table A1

#### Industries and industry classification

AtBAgriculture, Hunting, Forestry and FishingM/LowCMining and QuarryingM/Med15t16Food, Beverages and TobaccoM/Low17t18Textiles and Textile ProductsM/Low19Leather, Leather and FootwearM/Low20Wood and Products of Wood and CorkM/Low21t22Pulp, Paper, Paper, Printing and PublishingM/Med23Coke, Refined Petroleum and Nuclear FuelM/Med24Chemicals and Chemical ProductsM/High25Rubber and PlasticsM/Low26Other Non-Metallic MineralM/Low27t28Basic Metals and Fabricated MetalM/Low29Machinery, NecM/High30t33Electrical and Optical EquipmentM/High30t34Electricity, Gas and Water SupplyS/Med25Retail Trade, Except of Motor Vehicles and Motorcycles; Retail Sale of FuelS/Low21Wholesale Trade and Commission Trade, Except of Motor Vehicles and Motorcycles; Retail Sale of FuelS/Low25Retail Trade, Except of Motor Vehicles and Motorcycles; Retail Sale of FuelS/Low26Air TransportS/Med27Hotels and RestaurantsS/Low28Post and TelecommunicationsS/Med29Post and TelecommunicationsS/Med20Inland TransportS/Med21Hotels and RestaurantsS/High23Other Supporting and Auxiliary Transport Activities; Activities of Travel AgenciesS/High29Post and Te	Code	Industry	Туре
15116Food, Beverages and TobaccoM/Low17118Textiles and Textile ProductsM/Low19Leather, Leather and FootwearM/Low20Wood and Products of Wood and CorkM/Low21122Pulp, Paper, Paper, Printing and PublishingM/Med23Coke, Refined Petroleum and Nuclear FuelM/Med24Chemicals and Chemical ProductsM/Med25Rubber and PlasticsM/Med26Other Non-Metallic MineralM/Low27128Basic Metalls and Fabricated MetalM/Low29Machinery, NecM/High30133Electrical and Optical EquipmentM/High36137Manufacturing, Nec; RecyclingM/MedEElectricity, Gas and Water SupplyS/MedFConstructionS/Low50Sale, Maintenance and Repair of Motor Vehicles and Motorcycles; Retail Sale of FuelS/Low51Wholesale Trade and Commission Trade, Except of Motor Vehicles and MotorcyclesS/Med52Retail Trade, Except of Motor Vehicles and MotorcyclesS/Med53Other Supporting and Auxiliary Transport Activities; Activities of Travel AgenciesS/Med64Post and TelecommunicationsS/Med74Renting of M&Eq and Other Business ActivitiesS/Med74Renting of M&Eq and Other Business ActivitiesS/High70Real Estate ActivitiesS/High71Health and Social WorkS/High70Other Community, Social and Personal ServicesS/High <t< td=""><td>AtB</td><td>Agriculture, Hunting, Forestry and Fishing</td><td>M/Low</td></t<>	AtB	Agriculture, Hunting, Forestry and Fishing	M/Low
17118Textiles and Textile ProductsM/Low19Leather, Leather and FootwearM/Low20Wood and Products of Wood and CorkM/Low21122Pulp, Paper, Paper , Printing and PublishingM/Med23Coke, Refined Petroleum and Nuclear FuelM/Med24Chemicals and Chemical ProductsM/Med25Rubber and PlasticsM/Med26Other Non-Metallic MineralM/Low27128Basic Metals and Fabricated MetalM/Low29Machinery, NecM/High30133Electrical and Optical EquipmentM/High34135Transport EquipmentM/High36137Mandacturing, Nec; RecyclingM/MedEElectricity, Gas and Water SupplyS/MedFConstructionS/Low50Sale, Maintenance and Repair of Motor Vehicles and Motorcycles; Retail Sale of FuelS/Low51Wholesale Trade and Commission Trade, Except of Motor Vehicles and MotorcyclesS/Med64Post and TeasportS/Med64Post and TeasportS/Med64Post and TelecommunicationsS/Med70Real Estate ActivitiesS/Med7174Renting of M&Eq and Other Business Activities; Activities of Travel AgenciesS/Med70Real Estate ActivitiesS/Med718Public Admin and Defence; Compulsory Social SecurityS/High719Health and Social WorkS/High710Health and Social WorkS/High7114Renting of	С	Mining and Quarrying	M/Med
19Leather, Leather and FootwearM/Low20Wood and Products of Wood and CorkM/Low21122Pulp, Paper, Paper, Printing and PublishingM/Med23Coke, Refined Petroleum and Nuclear FuelM/Med24Chemicals and Chemical ProductsM/Med25Rubber and PlasticsM/Med26Other Non-Metallic MineralM/Low27128Basic Metals and Fabricated MetalM/Low29Machinery, NecM/High30133Electrical and Optical EquipmentM/High36137Manufacturing, Nec; RecyclingM/MedEElectricity, Gas and Water SupplyS/MedFConstructionS/Low50Sale, Maintenance and Repair of Motor Vehicles and Motorcycles; Retail Sale of FuelS/Low51Wholesale Trade and Commission Trade, Except of Motor Vehicles and MotorcyclesS/Med52Retail Trade, Except of Motor Vehicles and Motorcycles; Retail Sale of FuelS/Low50Ialand TransportS/Med51Wholesale Trade and Commission Trade, Except of Motor Vehicles and MotorcyclesS/Med63Other Supporting and Auxiliary Transport Activities; Activities of Travel AgenciesS/Med64Post and TelecommunicationsS/Med70Real Estate ActivitiesS/Med714Renting of M&Eq and Other Business ActivitiesS/High70Real Estate ActivitiesS/Med714Public Admin and Defence; Compulsory Social SecurityS/High70Real Estate Acti	15t16	Food, Beverages and Tobacco	M/Low
20Wood and Products of Wood and CorkM/Low21122Pulp, Paper, Paper, Printing and PublishingM/Med23Coke, Refined Petroleum and Nuclear FuelM/Med24Chemicals and Chemical ProductsM/Med25Rubber and PlasticsM/Med26Other Non-Metallic MineralM/Low27128Basic Metals and Fabricated MetalM/Low29Machinery, NecM/High30133Electrical and Optical EquipmentM/High30435Transport EquipmentM/High30437Manufacturing, Nec; RecyclingM/MedEElectricity, Gas and Water SupplyS/MedFConstructionS/Low50Sale, Maintenance and Repair of Motor Vehicles and Motorcycles; Retail Sale of FuelS/Low51Wholesale Trade and Commission Trade, Except of Motor Vehicles and MotorcyclesS/Med62Retail Trade, Except of Motor Vehicles and Motorcycles; Retail Sale of FuelS/Low63Other SupportS/MedS/Med64Post and TransportS/MedS/Med64Post and TelecommunicationsS/MedS/Med70Real Estate ActivitiesS/MedS/Med71/74Renting of M&Eq and Other Business ActivitiesS/High70Neal Estate ActivitiesS/High71Public Admin and Defence; Compulsory Social SecurityS/High71Health and Social WorkS/High70Other Community, Social and Personal ServicesS/High <td>17t18</td> <td>Textiles and Textile Products</td> <td>M/Low</td>	17t18	Textiles and Textile Products	M/Low
21122Pulp, Paper, Paper, Printing and PublishingM/Med23Coke, Refined Petroleum and Nuclear FuelM/Med24Chemicals and Chemical ProductsM/Med25Rubber and PlasticsM/Med26Other Non-Metallic MineralM/Low27128Basic Metals and Fabricated MetalM/Low29Machinery, NecM/High30133Electrical and Optical EquipmentM/High36137Manufacturing, Nec; RecyclingM/MedEElectricity, Gas and Water SupplyS/MedFConstructionS/Low50Sale, Maintenance and Repair of Motor Vehicles and Motorcycles; Retail Sale of FuelS/Low51Wholesale Trade and Commission Trade, Except of Motor Vehicles and MotorcyclesS/Med61Water TransportS/Med62Air TransportS/Med63Other Supporting and Auxiliary Transport Activities; Activities of Travel AgenciesS/Med64Post and TelecommunicationsS/Med71/74Renting of M&Eq and Other Business ActivitiesS/Med71/74Renting of M&Eq and Other Business ActivitiesS/Med71/74Renting of M&Eq and Other Business ActivitiesS/High70Real Estate ActivitiesS/High71MationS/High70Real Estate ActivitiesS/High71Public Admin and Defence; Compulsory Social SecurityS/High71MationS/High72Other Community, Social and Personal ServicesS/High <td>19</td> <td>Leather, Leather and Footwear</td> <td>M/Low</td>	19	Leather, Leather and Footwear	M/Low
23Coke, Refined Petroleum and Nuclear FuelM/Med24Chemicals and Chemical ProductsM/High25Rubber and PlasticsM/Med26Other Non-Metallic MineralM/Low27128Basic Metals and Fabricated MetalM/Low29Machinery, NecM/High30133Electrical and Optical EquipmentM/High34135Transport EquipmentM/High34137Manufacturing, Nec; RecyclingM/MedEElectricity, Gas and Water SupplyS/MedFConstructionS/Low50Sale, Maintenance and Repair of Motor Vehicles and Motorcycles; Retail Sale of FuelS/Low51Wholesale Trade and Commission Trade, Except of Motor Vehicles and MotorcyclesS/Med52Retail Trade, Except of Motor Vehicles and Motorcycles; Repair of Household GoodsS/Med61Water TransportS/Med62Air TransportS/Med63Other Supporting and Auxiliary Transport Activities; Activities of Travel AgenciesS/Med64Post and TelecommunicationsS/Med7174Renting of M&Eq and Other Business ActivitiesS/High70Real Estate ActivitiesS/High7174Renting of M&Eq and Other Super Social SecurityS/High7174Renting of M&Eq and Other Super Social SecurityS/High7174Renting of M&Eq and Other Super Social SecurityS/High7174Renting of M&Eq and Other Super Social SecurityS/High7175RelucationS/High <td>20</td> <td>Wood and Products of Wood and Cork</td> <td>M/Low</td>	20	Wood and Products of Wood and Cork	M/Low
24Chemicals and Chemical ProductsM/High25Rubber and PlasticsM/Med26Other Non-Metallic MineralM/Low27128Basic Metals and Fabricated MetalM/Low29Machinery, NecM/High30133Electrical and Optical EquipmentM/High34135Transport EquipmentM/High34137Manufacturing, Nec; RecyclingM/MedEElectricity, Gas and Water SupplyS/MedFConstructionS/Low50Sale, Maintenance and Repair of Motor Vehicles and Motorcycles; Retail Sale of FuelS/Low51Wholesale Trade and Commission Trade, Except of Motor Vehicles and MotorcyclesS/Med62Retail Trade, Except of Motor Vehicles and Motorcycles; Retail Sale of FuelS/Low61Water TransportS/Med62Air TransportS/Med63Other Supporting and Auxiliary Transport Activities; Activities of Travel AgenciesS/Med64Post and TelecommunicationsS/Med71Financial IntermediationS/High70Real Estate ActivitiesS/Med71174Renting of M&Eq and Other Business ActivitiesS/High71174Renting of M&Eq and Other Susiness ActivitiesS/High711754Returing of M&Eq and Other Susiness ActivitiesS/High71176Health and Social WorkS/High71177Health and Social WorkS/High71174Community, Social and Personal ServicesS/High711754Health and Soc	21t22	Pulp, Paper, Paper, Printing and Publishing	M/Med
25Rubber and PlasticsM/Med26Other Non-Metallic MineralM/Low27t28Basic Metals and Fabricated MetalM/Low29Machinery, NecM/High30t33Electrical and Optical EquipmentM/High36t37Manufacturing, Nec; RecyclingM/MedEElectricity, Gas and Water SupplyS/MedFConstructionS/Low50Sale, Maintenance and Repair of Motor Vehicles and Motorcycles; Retail Sale of FuelS/Low51Wholesale Trade and Commission Trade, Except of Motor Vehicles and MotorcyclesS/Med52Retail Trade, Except of Motor Vehicles and Motorcycles; Retail Sale of FuelS/Low51Wholesale Trade and Commission Trade, Except of Motor Vehicles and MotorcyclesS/Med52Retail Trade, Except of Motor Vehicles and Motorcycles; Retail Sale of FuelS/Low60Inland TransportS/Med61Water TransportS/Med62Air TransportS/Med63Other Supporting and Auxiliary Transport Activities; Activities of Travel AgenciesS/Med64Post and TelecommunicationsS/Med71174Renting of M&Eq and Other Business ActivitiesS/High70Real Estate ActivitiesS/High71Mulci Admin and Defence; Compulsory Social SecurityS/High71Health and Social WorkS/High72Other Community, Social and Personal ServicesS/High	23	Coke, Refined Petroleum and Nuclear Fuel	M/Med
26Other Non-Metallic MineralM/Low27t28Basic Metals and Fabricated MetalM/Low29Machinery, NecM/High30t33Electrical and Optical EquipmentM/High34t35Transport EquipmentM/High36t37Manufacturing, Nec; RecyclingM/MedEElectricity, Gas and Water SupplyS/MedFConstructionS/Low50Sale, Maintenance and Repair of Motor Vehicles and Motorcycles; Retail Sale of FuelS/Low51Wholesale Trade and Commission Trade, Except of Motor Vehicles and MotorcyclesS/Med52Retail Trade, Except of Motor Vehicles and Motorcycles; Retail Sale of FuelS/Low53Other Supporting and Auxiliary Transport Activities; Activities of Travel AgenciesS/Med64Post and TelecommunicationsS/MedS/Med70Real Estate ActivitiesS/MedS/Med71174Renting of M&Eq and Other Business ActivitiesS/High70Real Estate ActivitiesS/High71174Renting of M&Eq and Other Business ActivitiesS/High71174Renting of M&Eq and Other Business ActivitiesS/High71174Renting of M&Eq and Defence; Compulsory Social SecurityS/High70Real Estate ActivitiesS/High71174Renting of M&Eq and Other Business ActivitiesS/High71174Renting of M&Eq and Defence; Compulsory Social SecurityS/High71175MetationS/High71176Ne EducationS/High7117	24	Chemicals and Chemical Products	M/High
27128Basic Metals and Fabricated MetalM/Low29Machinery, NecM/High30133Electrical and Optical EquipmentM/High34135Transport EquipmentM/High36137Manufacturing, Nec; RecyclingM/MedEElectricity, Gas and Water SupplyS/MedFConstructionS/Low50Sale, Maintenance and Repair of Motor Vehicles and Motorcycles; Retail Sale of FuelS/Low51Wholesale Trade and Commission Trade, Except of Motor Vehicles and MotorcyclesS/Med52Retail Trade, Except of Motor Vehicles and Motorcycles; Repair of Household GoodsS/Med60Inland TransportS/Med61Water TransportS/Med62Air TransportS/Med63Other Supporting and Auxiliary Transport Activities; Activities of Travel AgenciesS/Med64Post and TelecommunicationsS/Med70Real Estate ActivitiesS/High70Real Estate ActivitiesS/High71174Renting of M&Eq and Other Business ActivitiesS/High70Real Estate ActivitiesS/High71174Public Admin and Defence; Compulsory Social SecurityS/High71175MetationS/High71176Other Community, Social and Personal ServicesS/High71177Other Community, Social and Personal ServicesS/High	25	Rubber and Plastics	M/Med
29Machinery, NecM//High30t33Electrical and Optical EquipmentM//High34t35Transport EquipmentM//High36t37Manufacturing, Nec; RecyclingM//MedEElectricity, Gas and Water SupplyS/MedFConstructionS/Low50Sale, Maintenance and Repair of Motor Vehicles and Motorcycles; Retail Sale of FuelS/Low51Wholesale Trade and Commission Trade, Except of Motor Vehicles and MotorcyclesS/Med52Retail Trade, Except of Motor Vehicles and Motorcycles; Repair of Household GoodsS/Med60Inland TransportS/Med61Water TransportS/Med62Air TransportS/Med63Other Supporting and Auxiliary Transport Activities; Activities of Travel AgenciesS/Med64Post and TelecommunicationsS/Med70Real Estate ActivitiesS/High70Reating of M&Eq and Other Business ActivitiesS/High71Renting of M&Eq and Other Business ActivitiesS/High71Health and Social WorkS/HighNHealth and Social WorkS/HighOOther Community, Social and Personal ServicesS/High	26	Other Non-Metallic Mineral	M/Low
30t33Electrical and Optical EquipmentM/High34t35Transport EquipmentM/High36t37Manufacturing, Nec; RecyclingM/MedEElectricity, Gas and Water SupplyS/MedFConstructionS/Low50Sale, Maintenance and Repair of Motor Vehicles and Motorcycles; Retail Sale of FuelS/Low51Wholesale Trade and Commission Trade, Except of Motor Vehicles and MotorcyclesS/Med52Retail Trade, Except of Motor Vehicles and Motorcycles; Repair of Household GoodsS/Med60Inland TransportS/Med61Water TransportS/Med62Air TransportS/Med63Other Supporting and Auxiliary Transport Activities; Activities of Travel AgenciesS/Med64Post and TelecommunicationsS/Med70Real Estate ActivitiesS/Med71t74Renting of M&Eq and Other Business ActivitiesS/High70Real Estate ActivitiesS/High71Hubic Admin and Defence; Compulsory Social SecurityS/High71Health and Social WorkS/High70Other Community, Social and Personal ServicesS/High	27t28	Basic Metals and Fabricated Metal	M/Low
34135Transport EquipmentM/High36137Manufacturing, Nec; RecyclingM/MedEElectricity, Gas and Water SupplyS/MedFConstructionS/Low50Sale, Maintenance and Repair of Motor Vehicles and Motorcycles; Retail Sale of FuelS/Low51Wholesale Trade and Commission Trade, Except of Motor Vehicles and MotorcyclesS/Med52Retail Trade, Except of Motor Vehicles and Motorcycles; Repair of Household GoodsS/Med54Hotels and RestaurantsS/Low60Inland TransportS/Med61Water TransportS/Med62Air TransportS/Med63Other Supporting and Auxiliary Transport Activities; Activities of Travel AgenciesS/Med64Post and TelecommunicationsS/MedJFinancial IntermediationS/Med70Real Estate ActivitiesS/Med71174Renting of M&Eq and Other Business ActivitiesS/HighNEducationS/HighNHealth and Social WorkS/HighOOther Community, Social and Personal ServicesS/High	29	Machinery, Nec	M/High
36t37Manufacturing, Nec; RecyclingM/MedEElectricity, Gas and Water SupplyS/MedFConstructionS/Low50Sale, Maintenance and Repair of Motor Vehicles and Motorcycles; Retail Sale of FuelS/Low51Wholesale Trade and Commission Trade, Except of Motor Vehicles and MotorcyclesS/Med52Retail Trade, Except of Motor Vehicles and Motorcycles; Repair of Household GoodsS/Med61Hotels and RestaurantsS/Low60Inland TransportS/Med61Water TransportS/Med62Air TransportS/Med63Other Supporting and Auxiliary Transport Activities; Activities of Travel AgenciesS/Med64Post and TelecommunicationsS/Med70Real Estate ActivitiesS/Med71Renting of M&Eq and Other Business ActivitiesS/Med71Public Admin and Defence; Compulsory Social SecurityS/HighMEducationS/HighNHealth and Social WorkS/HighOOther Community, Social and Personal ServicesS/High	30t33	Electrical and Optical Equipment	M/High
EElectricity, Gas and Water SupplyS/MedFConstructionS/Low50Sale, Maintenance and Repair of Motor Vehicles and Motorcycles; Retail Sale of FuelS/Low51Wholesale Trade and Commission Trade, Except of Motor Vehicles and MotorcyclesS/Med52Retail Trade, Except of Motor Vehicles and Motorcycles; Repair of Household GoodsS/MedHHotels and RestaurantsS/Low60Inland TransportS/Med61Water TransportS/Med62Air TransportS/Med63Other Supporting and Auxiliary Transport Activities; Activities of Travel AgenciesS/Med64Post and TelecommunicationsS/Med70Real Estate ActivitiesS/Med71Renting of M&Eq and Other Business ActivitiesS/Med71Public Admin and Defence; Compulsory Social SecurityS/HighMEducationS/HighNHealth and Social WorkS/HighOOther Community, Social and Personal ServicesS/High	34t35	Transport Equipment	M/High
FConstructionS/Low50Sale, Maintenance and Repair of Motor Vehicles and Motorcycles; Retail Sale of FuelS/Low51Wholesale Trade and Commission Trade, Except of Motor Vehicles and MotorcyclesS/Med52Retail Trade, Except of Motor Vehicles and Motorcycles; Repair of Household GoodsS/Med61Hotels and RestaurantsS/Low60Inland TransportS/Med61Water TransportS/Med62Air TransportS/Med63Other Supporting and Auxiliary Transport Activities; Activities of Travel AgenciesS/Med64Post and TelecommunicationsS/Med50Real Estate ActivitiesS/Med70Real Estate ActivitiesS/Med71174Renting of M&Eq and Other Business ActivitiesS/High70Public Admin and Defence; Compulsory Social SecurityS/High71Health and Social WorkS/High70Other Community, Social and Personal ServicesS/High	36t37	Manufacturing, Nec; Recycling	M/Med
50Sale, Maintenance and Repair of Motor Vehicles and Motorcycles; Retail Sale of FuelS/Low51Wholesale Trade and Commission Trade, Except of Motor Vehicles and MotorcyclesS/Med52Retail Trade, Except of Motor Vehicles and Motorcycles; Repair of Household GoodsS/Med61Hotels and RestaurantsS/Low60Inland TransportS/Med61Water TransportS/Med62Air TransportS/Med63Other Supporting and Auxiliary Transport Activities; Activities of Travel AgenciesS/Med64Post and TelecommunicationsS/Med70Real Estate ActivitiesS/Med71t74Renting of M&Eq and Other Business ActivitiesS/HighLPublic Admin and Defence; Compulsory Social SecurityS/HighNHealth and Social WorkS/HighOOther Community, Social and Personal ServicesS/High	E	Electricity, Gas and Water Supply	S/Med
51Wholesale Trade and Commission Trade, Except of Motor Vehicles and MotorcyclesS/Med52Retail Trade, Except of Motor Vehicles and Motorcycles; Repair of Household GoodsS/Med61Hotels and RestaurantsS/Low60Inland TransportS/Med61Water TransportS/Med62Air TransportS/Med63Other Supporting and Auxiliary Transport Activities; Activities of Travel AgenciesS/Med64Post and TelecommunicationsS/Med50Real Estate ActivitiesS/Med70Real Estate ActivitiesS/Med71t74Renting of M&Eq and Other Business ActivitiesS/High61Public Admin and Defence; Compulsory Social SecurityS/High70Health and Social WorkS/High70Other Community, Social and Personal ServicesS/High	F	Construction	S/Low
52Retail Trade, Except of Motor Vehicles and Motorcycles; Repair of Household GoodsS/MedHHotels and RestaurantsS/Low60Inland TransportS/Med61Water TransportS/Med62Air TransportS/High63Other Supporting and Auxiliary Transport Activities; Activities of Travel AgenciesS/Med64Post and TelecommunicationsS/MedJFinancial IntermediationS/High70Real Estate ActivitiesS/Med71t74Renting of M&Eq and Other Business ActivitiesS/HighLPublic Admin and Defence; Compulsory Social SecurityS/HighNHealth and Social WorkS/HighOOther Community, Social and Personal ServicesS/High	50	Sale, Maintenance and Repair of Motor Vehicles and Motorcycles; Retail Sale of Fuel	S/Low
HHotels and RestaurantsS/Low60Inland TransportS/Med61Water TransportS/Med62Air TransportS/High63Other Supporting and Auxiliary Transport Activities; Activities of Travel AgenciesS/Med64Post and TelecommunicationsS/MedJFinancial IntermediationS/High70Real Estate ActivitiesS/Med71t74Renting of M&Eq and Other Business ActivitiesS/HighLPublic Admin and Defence; Compulsory Social SecurityS/HighNHealth and Social WorkS/HighOOther Community, Social and Personal ServicesS/High	51	Wholesale Trade and Commission Trade, Except of Motor Vehicles and Motorcycles	S/Med
60Inland TransportS/Med61Water TransportS/Med62Air TransportS/High63Other Supporting and Auxiliary Transport Activities; Activities of Travel AgenciesS/Med64Post and TelecommunicationsS/MedJFinancial IntermediationS/High70Real Estate ActivitiesS/Med71t74Renting of M&Eq and Other Business ActivitiesS/HighLPublic Admin and Defence; Compulsory Social SecurityS/HighNHealth and Social WorkS/HighOOther Community, Social and Personal ServicesS/High	52	Retail Trade, Except of Motor Vehicles and Motorcycles; Repair of Household Goods	S/Med
61Water TransportS/Med62Air TransportS/High63Other Supporting and Auxiliary Transport Activities; Activities of Travel AgenciesS/Med64Post and TelecommunicationsS/MedJFinancial IntermediationS/High70Real Estate ActivitiesS/Med71t74Renting of M&Eq and Other Business ActivitiesS/HighLPublic Admin and Defence; Compulsory Social SecurityS/HighMEducationS/HighNHealth and Social WorkS/HighOOther Community, Social and Personal ServicesS/High	Н	Hotels and Restaurants	S/Low
62Air TransportS/High63Other Supporting and Auxiliary Transport Activities; Activities of Travel AgenciesS/Med64Post and TelecommunicationsS/MedJFinancial IntermediationS/High70Real Estate ActivitiesS/Med71t74Renting of M&Eq and Other Business ActivitiesS/HighLPublic Admin and Defence; Compulsory Social SecurityS/HighNHealth and Social WorkS/HighOOther Community, Social and Personal ServicesS/High	60	Inland Transport	S/Med
63Other Supporting and Auxiliary Transport Activities; Activities of Travel AgenciesS/Med64Post and TelecommunicationsS/MedJFinancial IntermediationS/High70Real Estate ActivitiesS/Med71t74Renting of M&Eq and Other Business ActivitiesS/HighLPublic Admin and Defence; Compulsory Social SecurityS/HighMEducationS/HighNHealth and Social WorkS/HighOOther Community, Social and Personal ServicesS/High	61	Water Transport	S/Med
64Post and TelecommunicationsS/MedJFinancial IntermediationS/High70Real Estate ActivitiesS/Med71t74Renting of M&Eq and Other Business ActivitiesS/HighLPublic Admin and Defence; Compulsory Social SecurityS/HighMEducationS/HighNHealth and Social WorkS/HighOOther Community, Social and Personal ServicesS/High	62	Air Transport	S/High
JFinancial IntermediationS/High70Real Estate ActivitiesS/Med71t74Renting of M&Eq and Other Business ActivitiesS/HighLPublic Admin and Defence; Compulsory Social SecurityS/HighMEducationS/HighNHealth and Social WorkS/HighOOther Community, Social and Personal ServicesS/High	63	Other Supporting and Auxiliary Transport Activities; Activities of Travel Agencies	S/Med
70Real Estate ActivitiesS/Med71Renting of M&Eq and Other Business ActivitiesS/HighLPublic Admin and Defence; Compulsory Social SecurityS/HighMEducationS/HighNHealth and Social WorkS/HighOOther Community, Social and Personal ServicesS/High	64	Post and Telecommunications	S/Med
71t74Renting of M&Eq and Other Business ActivitiesS/HighLPublic Admin and Defence; Compulsory Social SecurityS/HighMEducationS/HighNHealth and Social WorkS/HighOOther Community, Social and Personal ServicesS/High	J	Financial Intermediation	S/High
LPublic Admin and Defence; Compulsory Social SecurityS/HighMEducationS/HighNHealth and Social WorkS/HighOOther Community, Social and Personal ServicesS/High	70	Real Estate Activities	
MEducationS/HighNHealth and Social WorkS/HighOOther Community, Social and Personal ServicesS/High	71t74	Renting of M&Eq and Other Business Activities	S/High
NHealth and Social WorkS/HighOOther Community, Social and Personal ServicesS/High	L	Public Admin and Defence; Compulsory Social Security	S/High
O Other Community, Social and Personal Services S/High	М		0
	Ν		
P Private Households with Employed Persons S/High			
	Р	Private Households with Employed Persons	S/High

Notes: M/Low – Low-tech manufacturing; M/Med – Medium-tech manufacturing; M/High – High-tech manufacturing; S/Low – Low-tech services; S/Med – Medium-tech services; S/High – High-tech services

# Short list of the most recent wiiw publications (as of June 2012)

For current updates and summaries see also wiiw's website at <u>www.wiiw.ac.at</u>

#### Offshoring and the Skill Structure of Labour Demand

by Neil Foster, Robert Stehrer and Gaaitzen de Vries

wiiw Working Papers, No. 86, June 2012 22 pages including 8 Tables and 4 Figures hardcopy: EUR 8.00 (PDF: free download from wiiw's website)

#### Measuring the Effects of Trade Liberalization in Kosovo

by Mario Holzner and Florin Peci

wiiw Working Papers, No. 85, June 2012 12 pages including 1 Table and 2 Figures hardcopy: EUR 8.00 (PDF: free download from wiiw's website)

# Labour Hoarding during the Crisis: Evidence for selected New Member States from the Financial Crisis Survey

#### by Sandra M. Leitner and Robert Stehrer

wiiw Working Papers, No. 84, June 2012 17 pages including 10 Tables and 1 Figure hardcopy: EUR 8.00 (PDF: free download from wiiw's website)

#### **Bilateral Exchange Rates and Jobs**

by Eddy Bekkers and Joseph Francois

wiiw Working Papers, No. 83, June 2012 31 pages including 2 Tables and 3 Figures hardcopy: EUR 8.00 (PDF: free download from wiiw's website)

#### Import Prices, Income, and Inequality

by Eddy Bekkers, Joseph Francois and Miriam Manchin

wiiw Working Papers, No. 82, June 2012 44 pages including 4 Tables hardcopy: EUR 8.00 (PDF: free download from wiiw's website)

#### Trade in Value Added and the Valued Added in Trade

#### by Robert Stehrer

wiiw Working Papers, No. 81, June 2012 20 pages including 7 Tables and 1 Figure hardcopy: EUR 8.00 (PDF: free download from wiiw's website)

# Wirtschaftsentwicklung divergiert in den kommenden Jahren auch in Mitteleuropa, Ost- und Südosteuropa zwischen Norden und Süden

by Vasily Astrov, Doris Hanzl-Weiss, Mario Holzner and Sebastian Leitner

wiiw Research Papers in German language, June 2012 (reprinted from: WIFO-Monatsberichte, Vol. 85, No. 5, May 2012) 10 pages including 5 Tables and 4 Figures hardcopy: EUR 8.00 (PDF: free download from wiiw's website)

#### Value Added and Factors in Trade: A Comprehensive Approach

by Robert Stehrer, Neil Foster and Gaaitzen de Vries

wiiw Working Papers, No. 80, June 2012 23 pages including 9 Tables hardcopy: EUR 8.00 (PDF: free download from wiiw's website)

#### wiiw Monthly Report 6/12

#### edited by Leon Podkaminer

- · The transformation of international financial markets and the future of the eurozone
- The harmonisation of banking supervision: a chokehold
- · The impact of offshoring on the skill structure of labour demand
- Statistical Annex: Selected monthly data on the economic situation in Central, East and Southeast Europe
- wiiw, June 2012

30 pages including 15 Tables and 4 Figures (exclusively for subscribers to the wiiw Service Package)

#### International spillovers in a world of technology clubs

by Roman Stöllinger

wiiw Working Papers, No. 79, May 2012 25 pages including 8 Tables and 3 Figures hardcopy: EUR 8.00 (PDF: free download from wiiw's website)

#### wiiw Monthly Report 5/12

edited by Leon Podkaminer

- · Interim Romanian government sworn in: any room for manoeuvring?
- · Croatia's EU membership: lessons from earlier accessions
- The cold civil war in Poland
- Statistical Annex: Selected monthly data on the economic situation in Central, East and Southeast Europe

wiiw, May 2012

22 pages including 8 Tables

(exclusively for subscribers to the wiiw Service Package)

#### Convergence of Knowledge-intensive Sectors and the EU's External Competitiveness

by Robert Stehrer et al.

wiiw Research Reports, No. 377, April 2012 123 pages including 30 Tables and 60 Figures hardcopy: EUR 8.00 (PDF: free download from wiiw's website)

#### wiiw Monthly Report 4/12

#### edited by Leon Podkaminer

- · Slovakia after the elections
- Labour market issues in Europe's Eastern and Western Balkan neighbours
- Net private savings in relation to the government's financial balance
- Statistical Annex: Selected monthly data on the economic situation in Central, East and Southeast Europe

wiiw, April 2012

28 pages including 10 Tables and 4 Figures

(exclusively for subscribers to the wiiw Service Package)

#### New Divide(s) in Europe?

by Vladimir Gligorov, Mario Holzner, Michael Landesmann, Sebastian Leitner, Olga Pindyuk, Hermine Vidovic et al.

wiiw Current Analyses and Forecasts. Economic Prospects for Central, East and Southeast Europe, No. 9, March 2012
161 pages including 34 Tables and 23 Figures hardcopy: EUR 80.00 (PDF: EUR 65.00)

#### wiiw Monthly Report 3/12

#### edited by Leon Podkaminer

- The European Union and the MENA countries: fostering North-South economic integration
- Europe's position in trade in knowledge-intensive business services
- · What kind of socio-economic order do we need in Europe?
- Statistical Annex: Selected monthly data on the economic situation in Central, East and Southeast Europe
- wiiw, March 2012

26 pages including 9 Tables and 5 Figures (exclusively for subscribers to the wiiw Service Package)

#### wiiw Monthly Report 2/12

#### edited by Leon Podkaminer

- Higher global grain output but still fairly high food prices
- · The speed of catch-up depends on human capital
- Two transitions: a brief on analyses and policies for MENA and CESEE
- Statistical Annex: Selected monthly data on the economic situation in Central, East and Southeast Europe

wiiw, February 2012

24 pages including 11 Tables and 4 Figures

(exclusively for subscribers to the wiiw Service Package)

#### wiiw Monthly Report 1/12

#### edited by Leon Podkaminer

- · Hungary suffers from a severe lack of credibility
- · Russia's WTO accession: impacts on Austria
- · The impact of customs procedures on business performance: evidence from Kosovo
- Statistical Annex: Selected monthly data on the economic situation in Central, East and Southeast Europe

wiiw, January 2012

28 pages including 14 Tables

(exclusively for subscribers to the wiiw Service Package)

#### wiiw Service Package

The Vienna Institute offers to firms and institutions interested in unbiased and up-to-date information on Central, East and Southeast European markets a package of exclusive services and preferential access to its publications and research findings, on the basis of a subscription at an annual fee of EUR 2,000.

This subscription fee entitles to the following package of **Special Services**:

- A free invitation to the Vienna Institute's Spring Seminar, a whole-day event at the end of March, devoted to compelling topics in the economic transformation of the Central and East European region (for subscribers to the wiiw Service Package only).
- Copies of, or online access to, *The Vienna Institute Monthly Report*, a periodical consisting of timely articles summarizing and interpreting the latest economic developments in Central and Eastern Europe and the former Soviet Union. The statistical annex to each *Monthly Report* contains, alternately, country-specific tables or graphs with monthly key economic indicators, economic forecasts, the latest data from the wiiw Industrial Database and excerpts from the wiiw FDI Database. This periodical is not for sale, it can only be obtained in the framework of the wiiw Service Package.
- Free copies of the Institute's **Research Reports** (including **Reprints**), **Current Analyses and Forecasts**, **Country Profiles** and **Statistical Reports**.
- A free copy of the *wiiw Handbook of Statistics* (published in October/November each year and containing more than 400 tables and graphs on the economies of Albania, Bosnia and Herzegovina, Bulgaria, Croatia, the Czech Republic, Estonia, Hungary, Latvia, Lithuania, Macedonia, Montenegro, Poland, Romania, Russia, Serbia, the Slovak Republic, Slovenia and Ukraine)
- Free online access to the wiiw Monthly Database, containing more than 1200 leading indicators monitoring the latest key economic developments in ten Central and East European countries.
- Consulting. The Vienna Institute is pleased to advise subscribers on questions concerning the East European economies or East-West economic relations if the required background research has already been undertaken by the Institute. We regret we have to charge extra for *ad hoc* research.
- Free access to the Institute's specialized economics library and documentation facilities.

Subscribers who wish to purchase wiiw data sets **on CD-ROM** or special publications not included in the wiiw Service Package are granted considerable **price reductions**.

For detailed information about the wiiw Service Package please visit wiiw's website at www.wiiw.ac.at

To The Vienna Institute for International Economic Studies Rahlgasse 3 A-1060 Vienna

- O Please forward more detailed information about the Vienna Institute's Service Package
- O Please forward a complete list of the Vienna Institute's publications to the following address

Please enter me for

- 1 yearly subscription of *Research Reports* (including *Reprints*) at a price of EUR 120.00 (hardcopy, Austria),
   EUR 135.00 (hardcopy, Europe), EUR 155.00 (hardcopy, overseas) and EUR 48.00 (PDF download with password) respectively
- 1 yearly subscription of *Current Analyses and Forecasts* a price of EUR 150.00 (hardcopy, Austria),
   EUR 155.00 (hardcopy, Europe), EUR 170.00 (hardcopy, overseas) and EUR 120.00 (PDF download with password) respectively

Please forward

0	the following issue of Research Reports
0	the following issue of Current Analyses and Forecasts
0	the following issue of Working Papers
0	the following issue of Research Papers in German language
0	the following issue of wiiw Database on Foreign Direct Investment
0	the following issue of wiiw Handbook of Statistics
0	(other)

Name		
Address		
Telephone	Fax	E-mail
Date		Signature

Herausgeber, Verleger	, Eigentümer und Hersteller:
	Verein "Wiener Institut für Internationale Wirtschaftsvergleiche" (wiiw), Wien 6, Rahlgasse 3
	ZVR-Zahl: 329995655
Postanschrift:	A-1060 Wien, Rahlgasse 3, Tel: [+431] 533 66 10, Telefax: [+431] 533 66 10 50
Internet Homepage:	www.wiiw.ac.at
Nachdruck nur auszug	sweise und mit genauer Quellenangabe gestattet.
P.b.b. Verlagspostamt	1060 Wien